CREATIVE WAYS TO PRACTICE WORDS AT HOME

| WATER WORDS | DIP PAINT BRUSH IN WATER AND WRITE THE WORDS OUTSIDE ON CONCRETE |
|----------------------|--|
| SIDEWALK CHALK | WRITE WORDS OUTSIDE OR ON BLACK PAPER USING SIDEWALK CHALK |
| STAIN GLASS WORDS | TAPE PAPER TO A WINDOW. WRITE THE WORDS WITH PAINT OR MARKERS. |
| WORD HUNT | HIDE THE WORDS AROUND THE HOUSE AND FIND THEM |
| HOPSCOTCH | TAPE THE WORDS TO THE FLOOR OR WRITE THEM OUTSIDE AND READ THE WORD WHEN LANDED ON |
| PAINBOM WRITE | WRITE THE WORDS ON PAPER AND TRACE THEM WITH THE COLORS OF THE RAINBOW |
| BUILD IT | BUILD THE WORDS USING SMALL ITEMS AROUND THE HOUSE SUCH AS BEANS OR BUTTONS |
| COLD WORDS | BUILD THE WORDS ON THE REFRIDGERATOR USING MAGNETIC LETTERS |
| PLAY DOUGH | BUILD THE WORDS USING PLAY DOUGH (FORM THE PLAY DOUGH TO CREATE EACH LETTER) |
| Q-TIP PAINTING | DIP A Q-TIP IN PAINT AND DOT THE WORDS ON PAPER TO WRITE THEM |
| SHAVING CREAM | WRITE THE WORDS IN SHAVING CREAM |
| SALTY WORDS | POUR SALT, SAND, OR SPRINKLES IN A PAN OR PLATE AND WRITE THE WORDS WITH FINGERS OR PAINT BRUSH |
| COLLAGE | CUT OUT THE LETTERS FROM A GROCERY AD OR MAGAZING TO SPELL THE WORDS. GLUE TO PAPER. |
| MAGIC WORDS | WRITE THE WORD WITH A WHITE CRAYON. PAINT OVER THE WORD WITH WATER COLORS. |
| FLASHLIGHT WORDS | TAPE THE WORDS TO A WALL OR CEILING. SHINE A FLASHLIGHT ON THE WORD AND READ THEM. |

MICHELLE HUDGEONS SMITTEN WITH FIRST

CREATIVE WAYS TO PRACTICE WORDS AT HOME

| MUSICAL WORDS | WRITE THE WORDS ON STICKY NOTES (OR TAPE THE WORDS) AND PUT THEM ON THE FLOOR IN A CIRCLE. TURN ON THE MUSIC. WHEN THE MUSIC STOPS, READ THE WORD LANDED ON. |
|--------------------|--|
| SHINY WORDS | PAINT THE WORDS ON FOIL USING PAINT AND A PAINT BRUSH. |
| STAMP WORDS | USE MAGNETIC LETTERS OR LETTER STAMPS TO STAMP THE WORDS IN PLAY DOUGH |
| PUZZLE WORDS | WRITE A WORD ON PAPER. CUT THE PAPER TO MAKE A PUZZLE. PUT THE WORD BACK TOGETHER. |
| FUZZY WORDS | USE CHENILLE STICKS (PIPE CLEANERS) TO MAKE THE WORDS. CUT AND BEND THE STICKS TO FORM LETTERS. |
| GAMEBOARD WORDS | TAPE THE WORDS TO THE FLOOR. ROLL A DIE AND MOVE THAT MANY SPACES. READ THE WORD LANDED ON. |
| BATH LETTERS | SPELL THE WORDS IN THE BATHTUB USING FOAM BATH LETTERS |
| PICASSO | WRITE THE WORD ON PAPER. DECORATE THE WORD. DISPLAY THE WORD! |
| SENSORY BAG | PUT HAIR GEL AND FOOD COLORING IN A ZIPLOCK BAG. ZIP IT AND TAPE IT CLOSED. USING FINGERS, WRITE THE WORD ON THE BAG. |
| FINGER PAINTING | USE FINGER PAINT TO WRITE THE WORDS WITH FINGERS ON PAPER |
| BLOCK FELLES | USE BLOCKS TO BUILD LETTERS AND SPELL THE WORD |
| CEREAL WORDS | USE LETTER CEREAL TO SPELL THE WORD |
| MONEY WORDS | BUILD THE WORD OUT OF COINS |
| TORN WORDS | TEAR PAPER INTO SMALL PIECES. GLUE THE PIECES ON A PIECE OF PAPER TO SPELL THE WORD |
| STICKER WORDS | USE SMALL STICKERS TO SPELL THE WORD. STICK THE STICKERS TO PAPER |

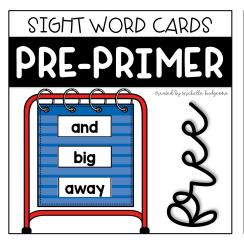
MICHELLE HUDGEONS SMITTEN WITH FIRST

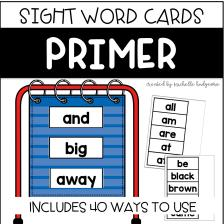
CREATIVE WAYS TO PRACTICE WORDS AT HOME

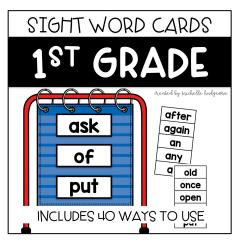
| DRIBBLE WORDS | USING A BASKETBALL, SPELL THE WORD AND DRIBBLE THE BALL FOR EACH LETTER IN THE WORD. SAY THE WORD AND SHOOT THE BALL INTO THE BASKET. |
|----------------|---|
| CHEERLEADER | SPELL THE WORD IN A CHEER!! USE POMPOMS! |
| GO FISH | WRITE THE WORDS ON PAPER. PLAY THE CARD GAME "GO FISH" WITH THE WORDS |
| HEADS OR TAILS | FLIP A COIN. HEADS= SPELL THE WORD, TAILS = READ THE WORD |
| NOODLE WORDS | USE COOKED OR UNCOOKED SPAGHETTI NOODLES TO FORM LETTERS AND SPELL THE SIGHT WORDS |
| WINDOW WORDS | USE WINDOW MARKERS TO WRITE THE WORDS ON WINDOWS (WINDOW MARKERS ARE SOLD AT MOST SOTRES) |
| ROCKY WORDS | SPELL THE WORDS USING ROCKS. WRITE LETTERS ON THE ROCKS OR USE ROCKS TO FORM THE LETTERS IN EACH WORD. |
| TYPE IT | TYPE THE WORDS ON A COMPUTER OR IPAD |
| TEXT IT | TYPE THE WORDS AND TEXT THEM TO A FAMILY MEMBER |
| STUFFED WORDS | SET UP STUFFED ANIMALS AND READ THE WORDS TO THEM |
| MAKE A BOOK | STAPLE PIECES OF PAPER TOGETHER TO CREATE A BOOK. WRITE A SIGHT WORD ON EACH PAGE. READ. |
| ICY WORDS | PUT PAINT IN AN ICE CUBE TRAY AND PUT A TOOTHPICK IN EACH CUBE. FREEZE THE PAINT AND WRITE SIGHT WORDS ON PAPER WITH THE FROZEN PAINT |
| WORD RACE | PUT THE WORDS ON A TABLE. USING A COTTON BALL OR MARSHMALLOW AND STRAW, BLOW THE COTTON BALL. READ THE WORD IT LANDS ON. |
| GARAGE WORDS | BUILD THE WORDS ON THE GARAGE DOOR USING MAGNETIC LETTERS |
| CROSSWORD | WRITE THE LETTERS IN EACH WORD ON PAPER. (1 PAGE PER LETTER) MAKE A CROSSWORD PUZZLE WITH THE WORDS ON THE FLOOR. |

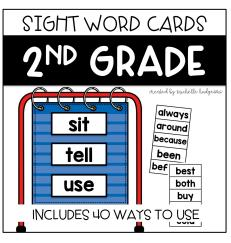
SIGHT WORD CARDS

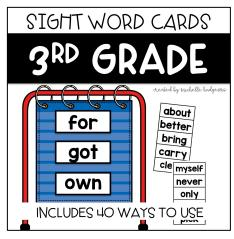
LOOKING FOR SIGHT WORD CARDS OR PHONICS WORD CARDS THAT ARE ALREADY MADE? CLICK ON ANY OF THE PICTURES BELOW!
















FOR OTHER SIGHT WORD ACTIVITIES, CLICK THE PICTURE BELOW!







tebMS of use

- The purchased license/download for this resource is for a SINGLE CLASSROOM USE ONLY. If you plan to share this resource or any of the activities included in this resource with other teachers, please send them to my Teachers Pay Teachers shop to purchase a separate license or you may purchase an additional license for each additional classroom use.
- The included activities and files are creative property of Michelle Ludgeons and CAN NOT be uploaded or shared on a public site, distributed, copied, sold, or edited. Any violations will be enforced through legal remedies.
- Visit my blog (smittenwithfirstblog.com) and social media for more resources, freebies, and ideas.



smittenwithfirstblog.com



bit.ly/SmittenwithFirstIG







bit.ly/Smittenwith1stFB



bit.ly/TPTMichelleHudgeons



Hudgeons